



Playground Equipment

Superior RECREATIONAL PRODUCTS

A PLAYCORE COMP

19535 Haude Rd Spring, TX 77388 kraftsmanplay.com

800.451.4869



Help your customers build more meaningful play and recreation spaces by expanding your playground offering. In this catalog, we offer everything from full playground structures to independent play pieces for commercial use – all to make childhood more fun! Browse our selection of products and get in touch with your sales representative to start selling them today.

| 02 | Comm |
|----|--------|
| 28 | Comm |
| 51 | Colors |

Looking for Ask your

Childhood is about having FUN

ercial Play Structures

ercial Freestanding Play Equipment

5

Looking for playground replacement parts? We have a catalog for that! Ask your sales representative for a Superior Play Components catalog.

CW-0026

Age Group: 2-5 Years Capacity: 32 Structure Size: 20' × 16' Use Zone: 32' × 30' Fall Height: 3' Est. Timber Count: 26 ADA: Yes





Reverse View

CW-0013

Play structures

03

15 20

25

Steel Structures

Recycled Structures

Panel Structures

Plastic Structures

Age Group: 2-5 Years **Capacity:** 35-40 **Structure Size:** 22' × 22' **Use Zone:** 34' × 34' **Fall Height:** 4' **Est. Timber Count:** 28 **ADA:** Yes



Reverse View



2 | To Order 800.451.4869



CW-0010

Age Group: 2-5 Years Capacity: 22 Structure Size: 16' x 15' Use Zone: 28' x 27' Fall Height: 3' Est. Timber Count: 22 ADA: Yes





CW-0022

Age Group: 2-12 Years Capacity: 22 Structure Size: 16' × 16' Use Zone: 28' x 28' Fall Height: 4' Est. Timber Count: 25 ADA: Yes





Steel Playground Structures Ages 2-12

CW-0003

Age Group: 2-12 Years Capacity: 26 **Structure Size:** 29' × 16' **Use Zone:** 41' x 28' Fall Height: 6' Est. Timber Count: 30 ADA: Yes

Reverse View

CW-0012

Age Group: 2-12 Years Capacity: 40 **Structure Size:** 29' × 22' **Use Zone:** 41' × 34' Fall Height: 6' Est. Timber Count: 30 ADA: Yes







CW-0005

Age Group: 2-12 Years Capacity: 38 Structure Size: 24' × 22' Use Zone: 36' × 34' Fall Height: 5' Est. Timber Count: 30 ADA: Yes





CW-0027

Age Group: 2-12 Years Capacity: 28 Structure Size: 27' x 15' Use Zone: 37' x 27' Fall Height: 5' Est. Timber Count: 28 ADA: Yes

CW-0029

CW-0017

Capacity: 38

Fall Height: 5'

ADA: Yes

Reverse View

Age Group: 2-12 Years

Structure Size: 34' × 17'

Est. Timber Count: 34

Use Zone: 46' × 28'

Age Group: 5-12 Years Capacity: 26 Structure Size: 24' × 11' Use Zone: 36' × 23' Fall Height: 5' Est. Timber Count: 24 ADA: Yes

Steel Playground Structures Ages 2-12 & 5-12





View

What's timber count? The amount of 4' playground timbers (or borders) needed to surround the playground should a type of loose fill surfacing be used.

Reverse View





CW-0028

Age Group: 5-12 Years Capacity: 44 Structure Size: 38' × 23' Use Zone: 50' × 35' Fall Height: 6' Est. Timber Count: 36 ADA: Yes

CW-0030

Age Group: 5-12 Years Capacity: 24 Structure Size: 25' × 9' Use Zone: 37' × 21' Fall Height: 5' Est. Timber Count: 24 ADA: Yes

Reverse View

Reverse View

CW-0021

Age Group: 5-12 Years Capacity: 82 Structure Size: 38' × 35' Use Zone: 50' × 47' Fall Height: 6' Est. Timber Count: 42 ADA: Yes

Reverse

View

Steel Playground Structures Ages 5-12

CW-0008

Age Group: 5-12 Years Capacity: 36 Structure Size: 21' × 18' Use Zone: 33' × 30' Fall Height: 6' Est. Timber Count: 30 ADA: Yes

Reverse

View





Reverse View

CW-0014

 Age Group: 5-12 Years

 Capacity: 30

 Structure Size: 34' × 21'

 Use Zone: 46' × 33'

 Fall Height: 7'

 Est. Timber Count: 34

 ADA: Yes

CW-0016

Age Group: 5-12 Years Capacity: 22 Structure Size: 17' x 16' Use Zone: 29' x 28' Fall Height: 7' Est. Timber Count: 24 ADA: Requires 1 Additional Ground-Level Play Event





1000

Steel Playground Structures Ages 5-12

CW-0001

Age Group: 5-12 Years Capacity: 26 Structure Size: 23' × 14' Use Zone: 35' × 26' Fall Height: 5' Est. Timber Count: 26 ADA: Requires 1 Additional Ground-Level Play Event



CW-0002

Age Group: 5-12 Years Capacity: 26 Structure Size: 28' × 22' Use Zone: 40' × 34' Fall Height: 8' Est. Timber Count: 34 ADA: Requires 1 Additional Ground-Level Play Event

Reverse View





CW-0006

Age Group: 5-12 Years Capacity: 18 **Structure Size:** 18' × 16' Use Zone: 30' x 28' Fall Height: 5' Est. Timber Count: 22 ADA: Yes





CW-0007

Age Group: 5-12 Years Capacity: 26 Structure Size: 25' × 14' Use Zone: 37' x 26' Fall Height: 8' Est. Timber Count: 28 ADA: Yes

0

00

Steel Playground Structures Ages 5-12

CW-0020

Age Group: 5-12 Years Capacity: 40 **Structure Size:** 34' × 23' **Use Zone:** 46' x 35' Fall Height: 6' Est. Timber Count: 32 **ADA:** Requires 1 Additional Ground-Level Play Event



CW-0019

Age Group: 5-12 Years Capacity: 36 Structure Size: 33' × 28' **Use Zone:** 45' x 40' Fall Height: 7' Est. Timber Count: 38 **ADA:** Requires 3 Additional Ground-Level Play Events





Reverse View





CW-0009

Age Group: 5-12 Years Capacity: 24 Structure Size: 23' × 21' Use Zone: 35' × 33' Fall Height: 7' Est. Timber Count: 28 ADA: Yes







Recycled Playground Structures Ages 2-5

R3-20701-1

Age Group: 2-5 Years Capacity: 30-35 Structure Size: 16' x 17' Use Zone: 28' x 29' Fall Height: 3' Est. Timber Count: 25 ADA: Yes





R3-20703

Age Group: 2-5 Years **Capacity:** 25-30 **Structure Size:** 10' × 23' **Use Zone:** 22' × 35' **Fall Height:** 3' **Est. Timber Count:** 25 **ADA:** Yes



What's timber count? The amount of 4' playground timbers (or borders) needed to surround the playground should a type of loose fill surfacing be used.

Recycled Playground Structures Ages 2-5

R3-20593

Age Group: 2-5 Years Capacity: 20-25 Structure Size: 18' x 15' Use Zone: 30' x 27' Fall Height: 3' Est. Timber Count: 23 ADA: Yes





R3-20704

Age Group: 2-5 Years Capacity: 20-25 Structure Size: 18' × 18' Use Zone: 30' x 30' Fall Height: 4' Est. Timber Count: 25 ADA: Yes



Reverse View



Recycled Playground Structures Ages 2-12

R3-20439

Age Group: 2-12 Years Capacity: 15-20 **Structure Size:** 21' × 6' **Use Zone:** 33' x 18' Fall Height: 6' Est. Timber Count: 22 ADA: Yes





R3-20570

Age Group: 2-12 Years Capacity: 25-30 Structure Size: 21' x 19' **Use Zone:** 33' x 31' Fall Height: 5' Est. Timber Count: 26 ADA: Yes





Recycled Playground Structures Ages 2-12 & 5-12

R3-20479-1

Age Group: 2-12 Years Capacity: 25-30 Structure Size: 28' x 18' Use Zone: 40' x 30' Fall Height: 6' Est. Timber Count: 29 ADA: Requires 2 Additional Ground-Level Play Events





Recycled Playground Structures Ages 5-12

R3-20702

Age Group: 5-12 Years Capacity: 45-50 Structure Size: 31' × 27' Use Zone: 43' × 39' Fall Height: 8' Est. Timber Count: 45-50 ADA: Yes

R3-20572

Reverse

View

Age Group: 5-12 Years **Capacity:** 35-40 **Structure Size:** 29' × 18' **Use Zone:** 41' × 30' **Fall Height:** 7' **Est. Timber Count:** 31 **ADA:** Yes



View

Age Group: 5-12 Years Capacity: 25-30 Structure Size: 20' × 23' Use Zone: 32' × 35' Fall Height: 6' Est. Timber Count: 30 ADA: Yes

> Reverse View





STRUCTUR

Panel Playground Structures Ages 6-23 Months

Tot-Trek[™] Modular Structures **ENDLESS CONFIGURATIONS**

Start with the Tot-Trek base unit and add on different play components based on the phases to the right (or start with the largest)! Available in a primary or natural color scheme.













Phase One

Structure: TFR0520XX Age Group: 6-23 Months Capacity: 5 **Structure Size:** 8' × 6' Includes:

- Stairs
- Slide
- Bubble Window
- Texture Panel
- Climber



Phase Two

Structure: TFR0533XX Age Group: 6-23 Months Capacity: 10 Structure Size: 12' × 8' Includes:

- Phase One
- Bridge
- Climber
- Stairs
- Activity Panels

Phase Three

Structure: TFR0518XX Age Group: 6-23 Months Capacity: 15 Structure Size: 14' x 15' Includes:

- Phase Two
- Crawl Tube
- Slide
- Activity Panels



Panel Playground Structures Ages 6-23 Months

Adventures in Growing[™] EDUCATIONAL AND INTERACTIVE

These panel-based units for children ages 6-23 months allow for exploration of texture, shapes, sound, and more! Available in a primary or natural color scheme.













AIG010

- Age Group: 6-23 Months Capacity: 6 Structure Size: 11' x 2 $\frac{1}{2}$ ' **Use Zone:** 4' x 15' Key Features:
- Slide
- Crawl Through Panel
- Stairs

AIG031

Age Group: 6-23 Months Capacity: 9 Structure Size: 11' x 8 1/2 **Use Zone:** 24' × 21' Key Features:

- Slide
- Stairs
- Spin and FindTexture Climber
- Bongo Panel
- Texture Panel



AIG040

Age Group: 6-23 Months Capacity: 10 Structure Size: 11' × 12' **Use Zone:** 24' x 25' Key Features:

- Slide Stairs
- Spin and Find
- Texture Climber
- Bongo Panel
- Texture Panel
- Shape Spinners Arch Climbers
- Sound Cylinder and Bead Panel

Panel Playground Structures Ages 6-23 Months

Infant Exploratoriums A PLACE TO EXPLORE

These panel-based units for children ages 6-23 months are modular arrangements of play panels and portals to give mobile infants and pre-toddlers a space to explore.

Plastic Playground Structures Ages 2-5

GFP-IT-1001-M1

Age Group: 6-23 Months Capacity: 3-8 Structure Size: $8' \times 8'$ Panels Included: Bubble, Airplane, Finger Maze, Mirror, and Chime Activity Panels



GFP-IT-1002

Age Group: 6-23 Months Capacity: 8-10 Structure Size: 7' × 7' Panels Included: Bead, Mirror, Bell and Peek-A-Boo Activity Panels



GFP-IT-1003

Age Group: 6-23 Months Capacity: 10-12 Structure Size: 7' x 10 1/2' Panels Included: Bead, Mirror, Bell, Peek-A-Boo, and Texture Activity Panels

Discovery Center 1

Structure: DC-1SM/02-08-0200 Age Group: 2-5 Years Capacity: 5-10 Use Zone: 22' × 22' Fall Height: 3' 1.5" Mounting: Ground Spike

Discovery Center 2

Structure: DC-2MDR/02-08-0203 Age Group: 2-5 Years Capacity: 10-15 Use Zone: 22' x 27' Fall Height: 3' 1.5" Mounting: Ground Spike



Discovery Center 4

Structure: DC-4LG/02-08-0206 Age Group: 2-5 Years Capacity: 15-20 **Use Zone:** 27' x 28' Fall Height: 3' 1.5" Mounting: Ground Spike



These units offer standards-based developmental and educational activities. They are easy to assemble and come with a **<u>10-year limited warranty</u>** on upright posts and a 5-year limited warranty on plastic.



SHAPES

CLOCK

PANEL

PANEL

Plastic Playground Structures Ages 6-23 Months

Seedling

Structure: DC-SEEDR/02-08-0166 **Age Group:** 6-23 Months **Capacity:** 8-10 **Use Zone:** 13' 7" x 13' 5" **Fall Height:** 1' 10" **Mounting:** Anchor Bolt

Want this without a roof? DC-SEED/02-08-0166



Super Sprout

Structure: DC-SSR/02-08-0163 **Age Group:** 6-23 Months **Capacity:** 6-8 **Use Zone:** 14' 2" x 10' 5" **Fall Height:** 1' 3" **Mounting:** Anchor Bolt

Want this without a roof? DC-SS/02-08-0163

Meets ASTM F1487 Standards

Sapling

Structure: DC-SAPR/02-08-0170 **Age Group:** 6-23 Months **Capacity:** 15-25 **Use Zone:** 14' 5" x 19' 6" **Fall Height:** 1' 10" **Mounting:** Ground Spike

Playhouse

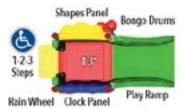
Structure: DC-PLAY/02-08-0186 **Age Group:** 6-23 Months **Capacity:** 15-25 **Use Zone:** 13' 8" x 11' 10" **Mounting:** Anchor Bolt














Slides Freestanding Slides

Independent PLAY EQUIPMENT

| 29 | Slides |
|----|--------------------|
| 30 | Swings |
| 32 | Climbers |
| 36 | Spring Riders |
| 37 | Rockers & Spinners |
| 38 | Music Play |
| 40 | Balance & Games |
| 41 | Outdoor Classroom |
| 42 | Dramatic Play |
| 44 | Dog Park |
| 46 | Fitness |

Double Curve Slide Model: AFR0235XX Use Zone: 19' x 29' Height: 5' Ages: 5-12







90° Curve Slide

Ages: 2-5, 5-12 (Depending on the Deck Height Chosen)

| Deck Height | Item Number | Use Zone |
|-------------|---|---|
| 3' | AFR0231XX | 18' x 24' |
| 5′ | AFR0234XX | 18' x 29' |
| ••••• | • | • |

Double Straight Slide

Ages: 2-5, 5-12 (Depending on the Deck Height Chosen)

| Deck Height | Item Number | Use Zone |
|-------------|-------------|-----------|
| 3' | AFR0236XX | 17' x 24' |
| 4' | AFR0237XX | 17' x 27' |
| 5' | AFR0238XX | 17' x 28' |
| 6' | AFR0239XX | 17' x 29' |

Right & Left Curve Slide

Ages: 2-5

| - | | Item Number | Use Zone |
|----|-------|-------------|-----------|
| Δ' | Left | AFR0232XX | 18' x 28' |
| 4 | Right | AFR0233XX | 18' x 28' |

Straight Slide

Ages: 2-5, 5-12 (Depending on the Deck Height Chosen)

| Deck Height | Item Number | Use Zone |
|-------------|-------------|-----------|
| 3' | AFR0226XX | 16' x 24' |
| 4' | AFR0227XX | 16' x 27' |
| 5′ | AFR0228XX | 16' x 29' |
| 6′ | AFR0229XX | 16' x 30' |
| 8′ | AFR02230XX | 16' x 34' |

Looking for a triple bedway slide? We have one! Check out our Alpine Thunder Slide.

Model Number: 0152XX • Deck Height: 6' • Width: 62" •

Colors: Green, Red, Blue, Yellow, or Tan • Requires Two Slide Feet • *Not Freestanding



Single Post Swing Frame









Swings Swing Frames

Single Post Swing Frames

Constructed from either 5" (without shade) or 6 5%" (with shade) diameter steel, these frames feature an 8' height and are available with or without shade. The version with shade is IPEMA Certified and ASTM F1487-17 Compliant.

Without Shade

| Bays | Item Number | Use Zone |
|------|-------------|-----------|
| 1 | TFR0628XX | 24' x 32' |
| 2 | TFR0629XX | 36' x 32' |
| 3 | TFR0630XX | 48' x 32' |
| 4 | TFR0631XX | 60' x 32' |

With Shade

| Bays | Item Number | Use Zone |
|------|-------------|-----------|
| 1 | RSW23516G | 24' x 32' |
| 2 | RSW3516G | 36' x 32' |
| 3 | RSW46516G | 48' x 32' |
| 4 | RSW5816G | 60' x 32' |

Arch Swing Frame

Constructed from 3.5" or 5" diameter steel, these frames feature an 8' height and are for use with swing seats or tire swings.

For Traditional Swing Seats

| Post Size | Bays | Item Number | Use Zone |
|-----------|-----------|-------------|---------------|
| | 1 | TFR3501XX | 24' x 32' |
| | 2 | TFR3502XX | 36' x 32' |
| 3.5″ | 3 | TFR3503XX | 48' x 32' |
| | 4 | TFR3504XX | 60' x 32' |
| | Add-A-Bay | TFR3500XX | Add 11' x 32' |
| | 1 | EFR0116XX | 24' x 32' |
| | 2 | EFR0117XX | 36' x 32' |
| 5″ | 3 | EFR0118XX | 48' x 32' |
| | 4 | EFR0119XX | 60' x 32' |
| | Add-A-Bay | EFR0120XX | Add 11' x 22' |

For Tire Swings

Our tire swing frame is made from 5" steel tubing.

| Bays | Item Number | Use Zone |
|-----------|-------------|---------------|
| 1 | 90015991XX | 22' x 28' |
| 2 | 90015992XX | 22' x 44' |
| 3 | 90015993XX | 22' x 59' |
| 4 | 90015994XX | 22' x 74' |
| Add-A-Bay | 90945900XX | Add 11' x 22' |

Standard Swing Frames

Constructed from 2 ³/₈" galvanized steel tubing with cast aluminum junctions, these swing frames feature an 8' or 10' height. The part numbers below are for galvanized frames, to order a powder coated frame for an upcharge, replace "XX" with "PC" in the part numbers below.

Bi-Pod Available in an 8' height only.

| Bays | Item Number | Use Zone |
|-----------|-------------|---------------|
| 1 | 90015401XX | 25' x 32' |
| 2 | 90015402XX | 36' x 32' |
| 3 | 90015403XX | 48' x 32' |
| Add-A-Bay | 90915400XX | Add 11' x 22' |

Tri-Pod

| Height | Bays | Item Number | Use Zone |
|--------|-----------|-------------|---------------|
| | 1 | 90015301XX | 33' x 32' |
| 8' | 2 | 90015302XX | 45' x 32' |
| 0 | 3 | 90015303XX | 56' x 32' |
| | Add-A-Bay | 90015300XX | 33' x 32' |
| | 1 | 90015311XX | 36' x 40' |
| 10' | 2 | 90015312XX | 47' x 40' |
| 10 | 3 | 90015313XX | 58' x 40' |
| | Add-A-Bay | 90015391XX | Add 11' x 22' |

To-Fro Glider

The To-Fro Glider is designed for children aged 6-23 months. The glider is available with one (Single) or two (Double) seats.



| Seats | Item Number | Use Zone |
|--------|-------------|-----------|
| Single | 51110G | 18′ × 13′ |
| Double | 51109G | 22' x 13' |



Swings Swing Seats



Wide Belt Seat S-02XX

Our molded belt seats (6" x 24") feature galvanized triangle hardware and high carbon steel spring inserts. Available in red, yellow, green, blue, black, and tan.

High Back Full Bucket Seat S-25XX

Our bucket seats feature seat backs and stainless steel inserts. Ideal for children ages 2-4 years. Available in red, yellow, green, blue, black, and tan.

Tire Swing Seats

Each item number below includes one tire and all chain and hardware. Order one item number per bay. Tires are made from durable, black roto-molded plastic.

| Chain Type | Item Number |
|------------|-------------|
| Galvanized | TFR0612XX |
| PVC | TFR0611XX |

INCLUSIVE **Adaptive Swing Seat**

This seat is designed for children up to 125 lbs. who need support to maintain a seated position. Measuring 52" x 23" x 33", it is available in red, green, blue, and tan.

| Product | Part No. |
|---------------|----------|
| Complete Seat | ADP-05 |
| Swing Seat | ADP-03 |
| Swing Harness | ADP-02 |
| Chain Set | ADP-04 |





INCLUSIVE

Inclusive Swing Seat Set

This seat is designed for children who need support to maintain a seated position. Each seat comes with galvanized chain. Available in red with a yellow brace or green with a tan brace. Ages 2-5 version pictured.

| enow brace | Tan Brace |
|------------|-----------|
| SIS-25Y | BSIS-25T |
| SIS-512Y | BSIS-512T |
| | SIS-25Y |



Beveled Swing Mat

Our 40" x 40" x $1\frac{1}{2}$ " swing mat is great for areas where loose fill surfacing is used to help minimize the displacement of surfacing. Model: WM-05

FREESTANDING

Looking for swing chain and hardware? We have a catalog for that!

Climbers Traditional & Nature Climbers



Mountain Climber Ages: 5-12 Single (Pictured) Double Model: TFR15831XX Model: TFR14201XX Use Zone: 16' x 6' Use Zone: 37' x 20'

NEW **Fire Station Climber** Model: TFR05580XX

Use Zone: 26' x 26' Ages: 5-12



Climbers Roto-Molded Climbers



NEW Single Hump Camel Jr. Chain Climbing Wall Climber Model: TFR16985XX Use Zone: 17' x 14'

Ages: 2-5



Model: 90007103XX Model: 90009000XX Use Zone: 20' x 12' Use Zone: 24' x 15' Ages: 5-12 Ages: 2-5, 5-12



Jr. Horizontal Ladder Lateral Rock Wall Model: 85134 Use Zone: 21' x 13' Ages: 5-12



Tree Stumps Ages: 2-5, 5-12 12" Model: TFR0649XX 20" Model: TFR0650XX 28" Model: TFR0651XX 36" Model: TFR0652XX



Small Climbing Boulder Model: 49080 Use Zone: 18' x 15' Height: 3' Ages: 2-5, 5-12





Model: TFR08456XX Use Zone: 14' x 30' Ages: 5-12



C Bridge Model: 87000032XX Use Zone: 26' x 24' Fall Height: 8' Ages: 5-12

Replacement Chain Link Climber Model: 07520XX

Deck Heights: 48" or 60" Ages: 2-5, 5-12



C Hedge Model: 87000012XX Use Zone: 27' x 27' Fall Height: 5' Ages: 5-12

Extra Large Climbing Boulder Large Climbing Boulder Model: 49083 Use Zone: 20' x 20' Height: 7' Ages: 7-12



Model: 49082 Use Zone: 16' x 16'



Height: 5' Ages: 5-12



Medium Climbing Boulder Model: 49081 Use Zone: 17' x 15' Height: 4' Ages: 5-12

8-Section Bubble Wall Circle

Model: EFR0071XX Use Zone: 26' x 26' Ages: 5-12

Replacement Bubble Wall Climbers

Attachment brackets fit 6" x 6" post Large: 07667XX (Brackets: 0767900) Small: 07668XX (Brackets: 0767800)

4-Section Bubble Wal

Model: EFR0069XX Use Zone: 14' x 30' Ages: 5-12



NEW **Climb & Discover Cave** Use Zone: 20' x 21' Ages: 2-12

Primary Colors: TFR0613XX Natural Colors: TFR0614XX





NEW **Kiddie Kave** Model: AFR0036XX Use Zone: 20 ½' x 20 ½' Ages: 2-12




Ring Model: 87000018XX Use Zone: 27' x 27' Fall Height: 6' Ages: 5-12

Climbers Roto-Molded Climbers




Mole Hill

Model: 87000010XX Use Zone: 26' x 26' Height: 6' Ages: 5-12



Criss Cross Model: 87000034XX Use Zone: 25' x 16'

Height: 6' Ages: 5-12



Climbers Net Climbers



Tri-Pent Model: 87000023XX Use Zone: 21' x 21' Height: 4' Ages: 5-12





Hump Model: 87000020XX Use Zone: 24' x 24' Height: 2' Ages: 5-12

34 | To Order: 800.451.4869



Tri-Hex Model: 87000022XX Use Zone: 18' x 15' Height: 4' Ages: 5-12



C Bridge 2 Model: 87000038XX Use Zone: 27' x 21' Height: 8' Ages: 5-12



Mini Half Dome Model: 87000026XX Use Zone: 20' x 18' Height: 6' Ages: 5-12



Mini Arch Model: 87000011XX Use Zone: 20' x 17' Height: 4' Ages: 5-12



Mountain Model: 87000021XX Use Zone: 27' x 17' Height: 11' Ages: 5-12



Model: BSN-0007XX Use Zone: 21' x 21' Fall Height: 4' Ages: 2-5



Ages: 5-12

Catwalk Adventure Bridge Model: BSN-0014XX Use Zone: 22' x 16' Fall Height: 4' Length: 10' Ages: 5-12



Pirate Tower I Model: BSN-0012XX Use Zone: 28' x 28' Fall Height: 5' Ages: 5-12

Spider Pyramid

4-4

Model: BSN-0001XX Use Zone: 39' x 39' Fall Height: 3' Ages: 5-12

6-4

Model: BSN-0002XX Use Zone: 53' x 53' Fall Height: 6' Ages: 5-12

6-6

Model: BSN-0003XX Use Zone: 50' x 50' Fall Height: 6' Ages: 5-12

8-6

Model: BSN-0004XX Use Zone: 58' x 58' Fall Height: 6' Ages: 5-12





Bird's Nest Tree

Model: BSN-0008XX Use Zone: 24' x 24' Fall Height: 7'



Super Climber II

Model: BSN-0011XX Use Zone: 25' x 25' Fall Height: 7' Ages: 5-12

Motion Spring Riders

Motion Rockers & Spinners







Alligator Rider Use Zone: 17' x 17' Model: TFR0510XX Ages: 2-5





Shuttle Rider Model: 90018315XX Use Zone: 17' x 17' Ages: 2-5



Model: 90018316XX Use Zone: 17' x 17' Ages: 2-5



Moon Buggy Use Zone: 17' x 17' Ages: 6-23 Months, 2-5 1 Seat: TFS0036XX 2 Seat: TFS0031XX



Wally the Whale Rider Model: SA-05 Use Zone: 17' x 17' Ages: 2-12



2 Seat: 90018317XX



Model: SA-04 Use Zone: 17' x 17' Ages: 2-12







Classic Teeter Model: 90017009XX Use Zone: 22' x 13' Ages: 5-12





Airplane Rocker Model: TFR0553XX Use Zone: 17' x 17' Ages: 2-5, 5-12

Retro Rocker

Ages: 2-5

Model: 90018204XX

Use Zone: 13' x 17'



Whirl & Twirl Model: TFR0615XX Use Zone: 15' 7" x 15' 7" Ages: 5-12



NEW **Tea Cup Spinner**

Model: TFR17548XX Use Zone: 16' 4" x 16' 4" Ages: 2-12



Surf Rider

Model: 90018002XX Use Zone: 14' x 17' Ages: 5-12

NEW **Cozy Pod Spinner**

Model: TFR0638XX Use Zone: 22' x 22' Ages: 2-5, 5-12 Colors As Shown

Music Play Outdoor Instruments

Music Play Outdoor Instruments





Each flower sold separately



Each butterfly sold separately



Includes: In-Ground Mount


A DECEMBER OF THE PARTY OF THE



Imbarimba Model: IMBA-IG-REC-SRP Includes: In-Ground Mount Kit, Recycled Post



Tenor Tree Model: TREE-PM-SRP



Tuned Drums Model: TD-IG-N-SRP Includes: In-Ground Mount Kit



Duet Model: DUET-IG-REC-SRP Includes: In-Ground Mount Kit, Recycled Post



Piper Model: PIPR-IG-REC-SRP Includes: In-Ground Mount Kit, **Recycled** Post





Manta Ray Model: MRAY-IG-SRP Includes: Surface/In-Ground Mounting



Rhythm Model: RHYT-IG-REC-SRP Includes: In-Ground Mount Kit, Recycled Post



Contrabass Chimes Model: CCH-IG-SRP Includes: In-Ground Mount



Swirl Model: SWRL-IG-REC-SRP Includes: In-Ground Mount Kit, Recycled Post



Merry Model: MERY-IG-REC-SRP Includes: In-Ground Mount Kit, Recycled Post

Griffin Model: GRIF-IG-REC-SRP Includes: In-Ground Mount Kit, Recycled Post



Other post and mounting options are available for modern instruments. Ask your representative for more information.

NEW

Lily Pad Cymbals

Model: LPAD-G-IG-REC-SRP Includes: In-Ground Mount Kit, Recycled Post, Green Lily Pads



Melody

Model: MELD-IG-REC-SRP Includes: In-Ground Mount Kit, **Recycled** Post



Glockenspiel Model: 77131-IG Includes: In-Ground Mount



Pagoda Bells Model: PBEL-IG-REC-SRP Includes: In-Ground Mount Kit, **Recycled** Post



Serenade Model: SRND-SM-STL-SRP Includes: Surface Mount Kit, Steel Post

Song Sheets Model: SRND-SHEET-PKG-1-SRP

Accessories Balance & Games





Diameter: 10" diameter Material: Recycled Rubber Includes: Support Post

| н | leight | Part No. | Height | Part No. |
|----|--------|----------|--------|----------|
| 7 | .5″ | STP-02 | 15.5″ | STP-04 |
| 11 | 1.5″ | STP-03 | 19.5″ | STP-05 |

Educational Play Outdoor Classroom





Balance Beam

Ages: 2-5 (>12" Install Height), 5-12 (>16" Install Height)

| Style | Length | Use Zone | Item Number |
|----------|--------|-----------|-------------|
| Zig-Zag | 9.75′ | 15' x 22' | 90021016XX |
| Straight | 6′ | 13′ x 18′ | 90021006XX |
| | 8' | 13' x 20' | 90021008XX |

Tether Ball

Ages: 2-12

Model: 60019301XX

Replacement Ball with Cord Standard Ball 60019311XX Fireball 60019411XX



Lily Pad Walk Ages: 2-5, 5-12

Talk Tube


Ages: 2-5, 5-12

Number Use Zone Item Number N/A TFR14881XX 15' x 12' 90021200XX 15' x 18' 90021100XX 5

Replacement Stepping Stone Model: RMP-0122XX 14" diameter Post not included Available in red, yellow, blue, green, and tan



Model: 49072D Dimensions: 21/2' x 2' X 24" Ages: 2-5



Investigate and Discover Table

Locate objects using grid quadrants in this 8' sandbox! Model: 49014-8

Ages: 2-5, 5-12

3.5" Post: TFR04700XX 5" Post: TFR04699XX

Triple Toss

Ages: 2-5, 5-12 Set of 3 Balls: SP85R_KIT Available in red, yellow, blue, green, and tan

Item Number Post

. TRT-03 Without Galvanized TRT-05



Pizza Garden Model: 49387 Diameter: 49" Ages: 2-5, 5-12



Model: 41110FTPS-P 45" Wide Ages: 2-5, 5-12



Whale Sand and Water Table

Model: 90000007XX Ages: 2-5, 5-12 Cover also available (90000009XX)



Basic Pre-School Weather Station Model: 49026 Ages: 2-5

Dramatic Play Playhouses





Dramatic Play Vehicles & Trike Track





R-Town[™] Church Model: 47510 Dimensions: 4' x 6' x 8 ½" Ages: 2-5



R-Town[™] Cottage Model: 47508 Dimensions: 4' x 6' x 8 1/2" Ages: 2-5



ADD-ONS

Sink & Stove Combo

Flower Box Model: PLH10012XX Fits 5' Playhouse

Tot Table and Chairs

Model: 47210

R-Town[™] School House Model: 47504 Dimensions: 4' x 6' x 8 1/2" Ages: 2-5





Farmer's Market Stand Model: 49232 Dimensions: 3½' x 4" x 6½' Ages: 2-5, 5-12

Mini Car Model: 49134 Ages: 2-5 Dimensions: 3³/₄' x 3³/₄'

Trike Traffic & Safety Signs







Traffic Light **Railroad Crossing** Model: TFR16072XX Model: TFR12150XX Size: 24" x 24" Size: 10" x 32"

Stop Model: TFR08297XX Size: 24" x 24"



Beach House Model: DRM00063XX Dimensions: 8¼' x 6' x 7' Ages: 2-5



Pioneer Playhouse



Model: 47104TT Dimensions: 5' x 5' x 7' Ages: 2-5



Post Office Stand

Model: DRM00048XX Dimensions: 3³/₄ x 4" x 6¹/₂ Ages: 2-5, 5-12



Mini Bus Model: 49105 Ages: 2-5 Clearance Zone: 12' x 10'



Yield Model: TFR09022XX Size: 241/4" x 241/4"



No Parking Model: TFR12151XX Size: 20" x 24"



Safety Signs 2-5 Year Old: TFR0668XX 2-12 Year Old: TFR013212XX 5-12 Year Old: TFR04966XX

Dog Park Dog Agility Equipment









Climb and Sit Model: RECF0002XX Weight: 296 lbs.



Limbone, Anyone? Model: RECF0003XX Weight: 104 lbs.



Home Sweet Home Model: RECF0010XX Weight: 416 lbs.



Nice Turn Model: RECF0013XX Weight: 331 lbs.



Step Up Model: RECF0005XX Weight: 154 lbs.



Jump Through Model: RECF0014XX Weight: 147 lbs.



Let's Rest Model: RECF0009XX Weight: 246 lbs.



High Jump Model: RECF0011XX Weight: 128 lbs.



Through the Tunnel Model: RECF0004XX Weight: 420 lbs.



NEW Hurdle Jump Model: RECF0007XX Weight: 68 lbs.



Through the Target

Model: RECF0006XX Weight: 112 lbs.





Leash Holder Model: RECF0022XX Weight: 70 lbs.

Fitness Traditional Adult Equipment

Experience a new level of fitness with our line of traditional outdoor fitness equipment. Designed for all fitness levels for **ages 13 and up**, it is a great addition to schools, ball fields, and business parks to support healthy habits.

A. Balance Beam Model: 60019408XX Weight: 105 lbs.

Add-On Instructional Sign Model: 60019458XX

B. Horizontal Ladder

Model: 60019409XX Weight: 390 lbs.

Add-On Instructional Sign Model: 60019459XX

C. Vertical Ladder Model: 60019402XX Weight: 150 lbs.

Add-On Instructional Sign Model: 60019452XX

D. Sit-Up Bench Model: AFT13972XX Weight: 100 lbs.

> Add-On Instructional Sign Model: 60019457XX In-Ground Kit Required: FIT14050XX

E. Beam Jump Model: 60019405XX Weight: 325 lbs.

Add-On Instructional Sign Model: 60019455XX

F. Stretching Post Model: 60019404XX Weight: 80 lbs.

Add-On Instructional Sign Model: 60019454XX

























A. Spring Up Bars

Model: 60019410XX Weight: 140 lbs.

Add-On Instructional Sign Model: 60019460XX

B. Jump Touch Beam

Model: 60019406XX Weight: 185 lbs.

Add-On Instructional Sign Model: 60019456XX

C. Pull Up and Chin Up Bar

Model: 60019403XX Weight: 215 lbs.

Add-On Instructional Sign Model: 60019453XX

D. Pull-Up and Dip Station

Model: AFT14031XX Weight: 155 lbs.

Add-On Instructional Sign Model: TFR0588XX In-Ground Kit Required: FIT14050XX

E. Parallel Bars

Model: 60019401XX Weight: 150 lbs.

Add-On Instructional Sign Model: 60019451XX

F. Equipment Instruction Sign

Equipment instruction signs are available for each fitness product

G. 10 Station Course (Not Pictured)

Model: 60019400XX Weight: 1,650 lbs. Includes:

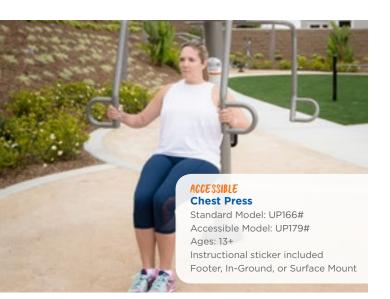
- Vertical Ladder
- Beam Jump
- Stretching Post
- Pull Up and Chin Up Bars
- Jump Touch Beam
- Parallel Bars
- Sit-Up Bench
- Spring Up Bars
- Horizontal Ladder
- Balance Beam
- 3 Large Instructional Signs

Fitness Active & Modern Adult Equipment

Fitness Modern Adult Equipment









Assisted Leg Press Model: UP356# Ages: 13+ Instructional sticker included Footer, In-Ground, Surface Mount



Assisted Step Trainer Model: UP353 Ages: 13+ Instructional sign included*



Assisted Step Around Model: UP355 Ages: 13+ Instructional sticker included **Skill Trainer** Model: UP354 Ages: 13+ Instructional sticker included



Sit-Up/Back Extension Model: UP168# Aaes: 13+

Cardio Walker Model: UP164# Ages: 13+ Instructional sticker included Footer, In-Ground, Surface Mount



ACCESSIBLE **Dual Chest Press with Comfort Seat**

Model: UP357# Ages: 13+ Instructional sticker included Footer, In-Ground, Surface Mount



Plyometric Box Ages: 13+ Instructional sign included* Multiple heights available

6" Model: UP172 12" Model: UP173 18" Model: UP174 24" Model: UP175



Balance Board Station Model: UP177 Ages: 13+ Instructional sign included*



Model: UP167# Ages: 13+ Instructional sticker included



Footer, In-Ground, Surface Mount



ACCESSIBLE + NEW Hand Cycle Standard Model: UP216 Accessible Model: UP217 Ages: 13+ Instructional sticker included



Lat Pull Down Standard Model: UP165# Accessible Model: UP180# Ages: 13+ Instructional sticker included Footer, In-Ground, Surface Mount

Balance Plank Station Model: UP176

Ages: 13+ Instructional sign included*

Push-Up Station Model: UP184 Ages: 13+ Instructional sticker included



Horizontal Chin-Up Station Model: UP183 Ages: 13+ Instructional sticker included



NEW **Recumbent Cycle** Model: UP215 Ages: 13+



Vertical Press Model: UP182# Ages: 13+ Instructional sticker included Footer, In-Ground, Surface Mount





Leg Press Model: UP170# Ages: 13+ Instructional sticker included Footer, In-Ground, Surface Mount

Warranty & Terms and Conditions

Our warranty guarantees years of unlimited fun. **View our full warranty** by visiting us online at <u>srpplayground.com/warranty</u>.

Superior Recreational Products (SRP) warrants that its product will be free from defects in materials and workmanship as well as maintain structural integrity for the periods listed below from the date of invoice and once SRP has been paid in full. This warranty is in effect only if the product has been assembled and installed strictly in accordance with the setup instructions provided by SRP, good construction practices, and has been subjected only to normal use and exposure.

Commercial Playground Structures & Independent Play Equipment

- Lifetime* Warranty on playground steel and recycled posts, all stainless steel hardware, c-line fittings, and aluminum post caps
- 15-Year Limited Warranty on playground pipes, rungs, loops and rails, roto-molded plastics, HDPE plastic sheets, punched steel decks, and recycled decks
- 10-Year Limited Warranty on integrated shade fabric and fitness equipment
- 5-Year Limited Warranty on powder coat, nets, and musical instruments
- 1-Year Limited warranty on inetgrated shade cables, moving parts, and materials not covered above

Pricing, Cancellation, Return, and Shipping Policies

All prices are F.O.B. factor (Carrollton, Georgia 30117) and do not include freight, installation, shipping and handling, surfacing, or applicable taxes. Prices are subject to change without notice. To view our return policy, please visit superiorrecreationalproducts.com/returns. For information on Return Material Authorizations please call 1.800.327.8774. To view our shipping policy, please visit superiorrecreationalproducts.com/shipping. For any further information, please call 1.800.327.8774.

Terms and Minimum Orders

Terms are net 30 from date of invoice on approved accounts only. All terms are subject to change. All orders less than \$25.00 will be subject to a \$10.00 surcharge.

*For the purpose of this warranty, lifetime encompasses no specific term of years, but rather that seller warrants to its original customer for as long as the original customer owns the product and uses the product for its intended purpose that the product and all parts will be free from defects in materials and manufacturing workmanship. This warranty does not cover damage caused by vandalism, misuse or abuse, altered or modified parts, or cosmetic damage such as scratches, dents, or fading or weathering and normal wear and tear. This warranty is valid only if the structures are installed in conformity with instructions provided by Superior Recreational Products using approved Superior Recreational Products parts. Superior Recreational Products will deliver the repaired or replacement part or parts to the site free of charge, but will not be responsible for labor or the labor costs of replacement. Warranty claims must be filed within the applicable warranty period and accompanied by a sales order or invoice number.



PRODUCT SHOWCASE

Expand Your Offering with One Company

When combined, Superior Recreational Products' product lines create complete site environments. Expand your offering by using one superior company. **Visit kraftsmanplay.com or contact your sales representative to learn more.**





Color Options


Powder Coat Colors



Rotationally Molded Colors



Steel Deck Colors



Colors shown on this page are only representations of our colors. Please ask your representative for actual color samples.

HDPE Panel Colors

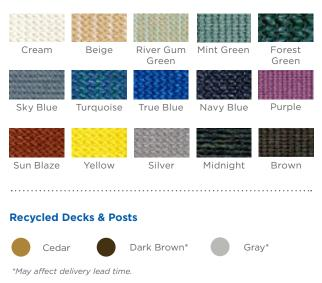




Sandwich Core



Shade Colors | More Available!




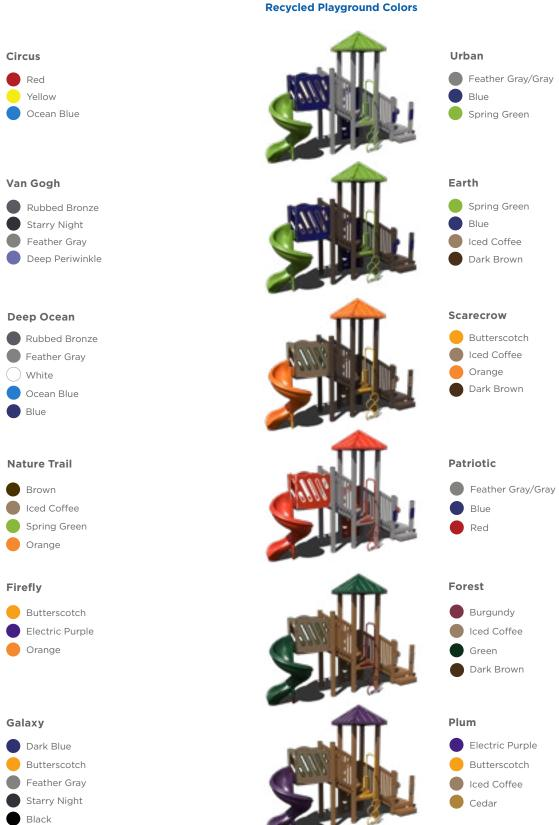
Playground Color Schemes

Steel Playground Colors



Iced Coffee







Circus



Swamp



Deep Ocean



Nature Trail



Firefly



Rocky Mountain





19535 Haude Rd

Spring, TX 77388

800.451.4869

kraftsmanplay.com



